BENCH & PLANTER



3x

3x

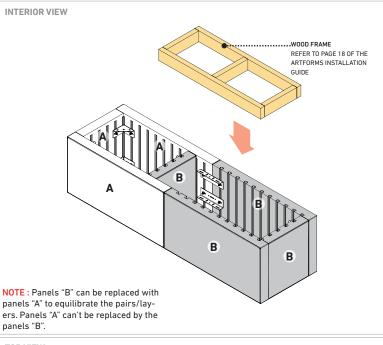
0x

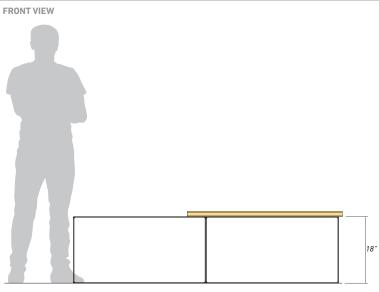
0x

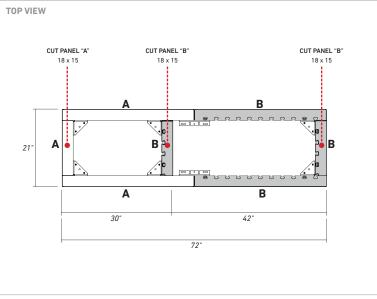
REQUIRED PANELS

CLOSED END









IMPORTANT: 18 x 36 panels are sold in pair/layer or in full pallet only. 6 x 36 panels are sold per unit or in layer or in full pallet. **REQUIRED HARDWARE** ANCHOR SLIDE 32x AND NUT JOINING PLATE **4**x 12x OUTER CORNER INNER CORNER 0x0x

TOTAL WEIGHT

(PANELS & HARDWARE)

IMPORTANT: Refer to page 23 of the ARTFORMS INSTALLATION GUIDE about the installation of geotextile in planter box. Contact experts/engineers to validate the base preparation, the drainage, the plants & roots growth/management.

801 Lbs